

## **Modifications Notices**

Limit Switches/Push Buttons/Indicator Lamps/Basic Switches

Issue Date June 1, 2020

No. 2020115AE

## Modification Notice for KC marks on Limit Switches, Push Buttons/ Indicator Lamps/ Basic Switches due to compliance with KC requirements

## [ Effective Date ]

Design changes will be implemented from October to December 2020.

## [ Applicable Model ]

- ·Limit Switches
- ·Push Buttons/Indicator Lamps
- ·Basic Switches

(For details, refer to the "[ Details of applicable model ]". As there are more than tens of thousands of applicable models, only series names are described in this product news.)



## [ Reason for change ]

•To respond to KC mark requirements in Korea.

## [ Change of products specification ]

Unnecessary

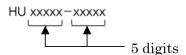
#### [ Changes ]

- ·Addition of KC mark, KC certificate number, Factory Name, and Importer phone number in Korea.
- •The display is carried out on product or package.
- (For details, refer to the "[ Details of applicable model ]".)
- •The place to change and add, it is shown in the red frame as a representative example from the next page.

(KC mark)



(KC certificate number)



Changes: Limit Switches - Representative marking display on the Product ]

#### Before change After change WL/ WL-N series WL/ WL-N series O UL mark UL mark CE mark CE mark TYPE1,3,4and13 TUV mark TUV mark CCC mark CCC mark EAC mark (Position change) EAC mark KC mark and KC certificate No. (Add)

Before chan	ige	After change	
HL-5000 series  CE mark  CCC mark  TUV mark	OTIRON HL- LIMIT SVATCH INDEX-1 INDEX-	HL-5000 Series  CE mark CCC mark TUV mark KC mark and KC certificate No. (Add)	OMRON HL- LIAIT SWITCH 1000-1 CONTROL 1000-1 CONTRO

Before change		After change	
D4A-N series	1	D4A-N series	
(Side)	Control to	(Side) KC mark and KC certificate No. (Add)	PRIADOXX 20000X

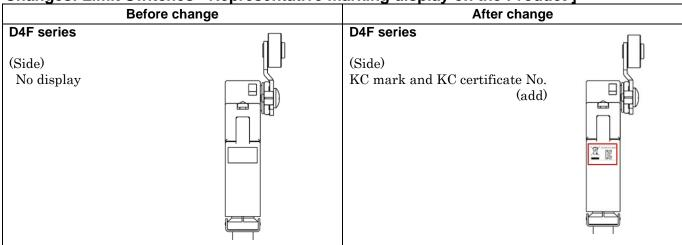
Ве	efore change	After change	
D4B-N Series (Side) No display	efore change	After change D4B-N Series (Side) KC mark and KC certificate No. (Add)	

[ Changes: Limit Switches - Representative marking display on the Product ]

#### Before change After change D4N/ D4N-R series; 1 conduit type D4N/ D4N-R series; 1 conduit type 1) (Front) 1) (Front) CCC mark CCC mark TUV mark TUV mark CE mark Direct opening operation mark EAC mark KC mark and KC certificate No. (Add) Double insulated mark UL mark Direct opening operation mark 2) (Side) UL mark CE mark (Position change) 2) (Side) EAC mark (Position change) Nothing Double insulation mark (Position change) OMRON OMRON LIMIT SWITCH IEC60947-5-1 EN60947-5-1 EN60947-5-1 AC-15 3A/240VAC DC-13 0. 27A/250VD AC-15 3A/240VAC DC-13 0. 27A/250VDC EN50047 EN50047 A300, Q300 SAFETY US-CA E76675 TYPE 4X INDOOR INDOOR USE ONLY LISE ONLY IND. CONT. EQ. IND. CONT. EQ.

#### Before change After change D4N/ D4N-R series; 2 Conduit Types D4N/ D4N-R series; 2 Conduit Types 1) CCC mark CCC mark TUV mark TUV mark CE mark Direct opening operation mark Double insulated mark KC mark and KC certificate No. (Add) Direct opening operation mark UL mark EAC mark UL mark 2) CE mark (Position change) EAC mark (Position change) 2) Nothing Double insulated mark (Position change) OMRON **OMRON** LIMIT SWITCH IEC60947-5-1 (00) EN60947-5-1 [EC60947-5-1 EN60947-5-1 AC-15 3A/240VAC DC-13 0. 27A/250V AC-15 3A/240VAC DC-13 0. 27A/250VDC EN50047 1) EN50047 A300, Q300 INDOOR IND. CONT. EQ. USE ONLY IND. CONT. EQ.

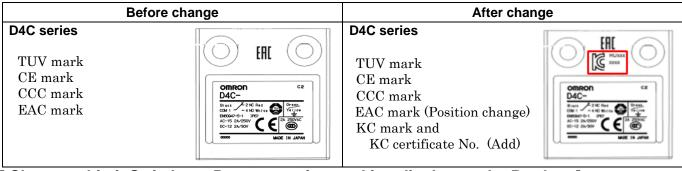
[Changes: Limit Switches - Representative marking display on the Product ]



Bef	ore change	After change	
ZE/ ZV/ ZV2 series		ZE/ ZV/ ZV2 series	
CCC mark	Office Service	CCC mark KC mark and KC certificate No. (Add)	

Be	fore change	After ch	ange
VB series CCC mark	CORROLL  VB —3221  MAY 1997/01  MA 10, MONOCE  MA 1010/02  MA 1010/02  MA 11119  MA 1010/02  MA 11119  MAN	VB series CCC mark KC mark and KC certificate No. (Add)	Official State of the Control of the

Before	e change	After chang	je
D4CC series  CCC mark CSA mark UL mark EAC mark CE mark	EHE C E  OMRON D4CC - COM 1 - 4 NO = 3 - 3 - 3 - 3 - 3 - 3 - 3 - 3 - 3 - 3	D4CC series  CCC mark CSA mark UL mark EAC mark (Position change) CE mark (Position change) KC mark and KC certificate No.(add)	Official April 19 (19 19 19 19 19 19 19 19 19 19 19 19 19 1

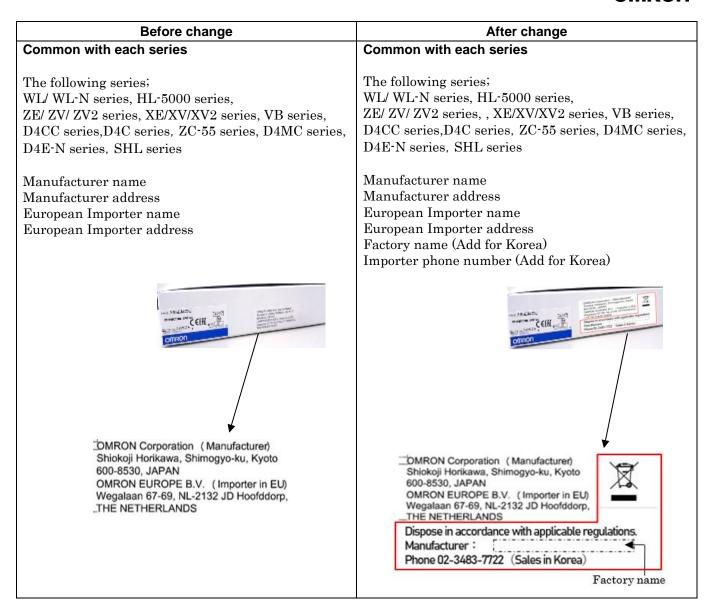


[ Changes: Limit Switches - Representative marking display on the Product ]

		<u> </u>	<b>_</b>
Before change		After change	
CCC mark UL mark CE mark EAC mark	OMRON   10A 250VAC   A300 C	CCC mark UL mark CE mark EAC mark KC mark and K	OMBON SERVICE ASSOCIATION ADSIGNATION OF SERVICE SERVI

	Before change		After change
CCC mark UL mark CE mark EAC mark	OMRON 10A 250VAC A 300 C US US 0.5A 125VDC 0MRON Corperation MADE NO 14182 0.5A 250VDC 10A 250V~ EN60947-5-1 AC-12 EFIL	CCC mark UL mark CE mark EAC mark KC mark and KC	D4MC- D4MC- DMRON Cerperation MADE NO.14182  10.250VAC ENGOGA7-5-1 AC-12  C C Certificate No. (Add)

[ Changes: Limit Switches - Representative marking display on the Package ]



[ Changes: Limit Switches - Representative marking display on the Package ]

#### Before change After change

#### Common with each series

The following series;

D4N/D4N-R series, D4B-N series, D4F series D4A-N series, D5A series, D5B series, D5C series, D5F series, SH series, NL series, TP70 series, VE series

(Side)



#### Common with each series

The following series;

D4N/ D4N-R series, D4B-N series, D4F series D4A-N series, D5A series, D5B series, D5C series, D5F series, SH series, NL series, TP70 series, VE series

(Side) Add;

Manufacturer name Manufacturer address European Importer name European Importer address

Factory name (Add for Korea)

Importer phone number (Add for Korea)



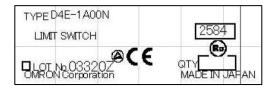
Factory name

## Before change

## D4E-N series, SHL series

#### In conjunction with [ Common with each series ] of the previous page

TUV mark CE mark



## After change

#### D4E-N series. SHL series

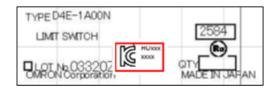
THE NETHERLANDS

Manufacturer:

#### In conjunction with [ Common with each series ] of the previous page

KC mark and KC certificate No. (Add) TUV mark (Delete\*) CE mark (Delete\*)

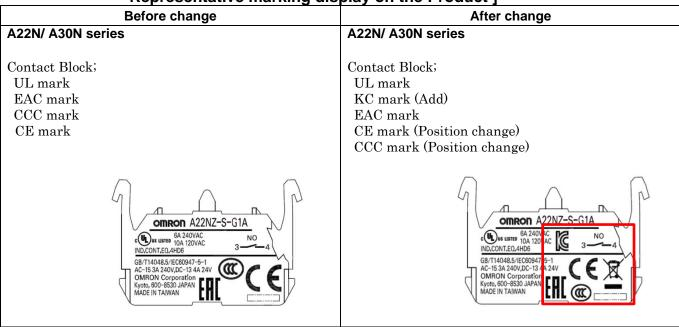
(\*): There is it on the product.



(Product display is no change.)

## [ Changes: Push Buttons/ Indicator Lamps

- Representative marking display on the Product ]




Before change	After change
A22 series	A22 series
Contact Block; (Back) Nothing	Contact Block; (Back)  KC mark and  KC certificate No. (Add)
	HU02102-19024

Before change		After change	
A3K/ M2K series		A3K/ M2K series	
(Back) Nothing		(Back) A3KJ/ A3KA series KC mark and KC certificate No. (Add)	
A3KJ/ M2KJ	A3KA/ M2KA	A3KJ	A3KA

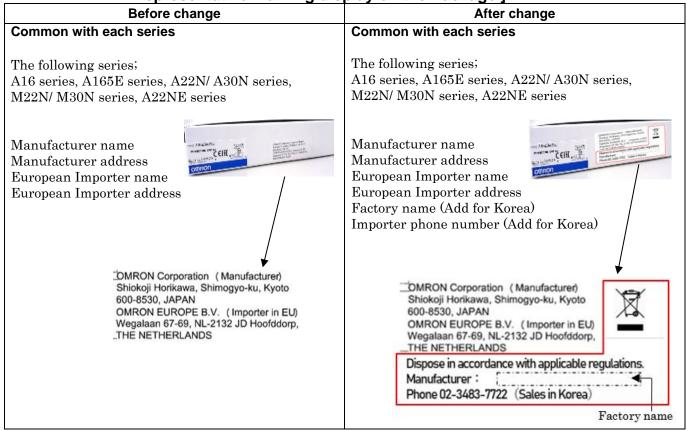
[ Changes: Push Buttons/ Indicator Lamps

Representative marking display on the Product ]



## [ Changes: Push Buttons/ Indicator Lamps

- Representative marking display on the Package ]



[ Changes: Push Buttons/ Indicator Lamps

Representative marking display on the Package ]

#### Before change

#### After change

#### Common with each series

The following series;

M16 series, A3U/M3U series,

LED lamp (SLL series, A16 series),

A3P/ A3K/ A3S series (including Switch sockets) M2P/M2K/M2S series, M2BJ series, A2A series,

VAT series, VAP series, 1VAP2 series, VAQ series,

XAP series, ZAP series, 1ZAP2 series, ZAQ Series



#### Common with each series

The following series;

M16 series, A3U/M3U series,

LED lamp (SLL series, A16 series),

A3P/ A3K/ A3S series (including Switch sockets)

M2P/M2K/M2S series, M2BJ series, A2A series,

VAT series, VAP series, 1VAP2 series, VAQ series

VPS A3K.L7010

XAP series, ZAP series, ZAQ Series

Manufacturer name (Add) Manufacturer address (Add) OMRON European Importer name (Add) European Importer address (Add) Factory name (Add for Korea)

Importer phone number (Add for Korea)



Factory name

#### Before change

#### A16 series, A22N/ A30N series

In conjunction with [ Common with each series ]

CE mark EAC mark



## After change A16 series, A22N/ A30N series

In conjunction with [ Common with each series ]

EAC mark (Position change) KC mark and KC certificate No. (Add)

CE mark (Delete\*)

(\*): There is it on the product.



(Product display is no change.)


#### Before change

#### In conjunction with [ Common with each series ]

CE mark

A165E series

EAC mark



#### A165E series

#### I In conjunction with [ Common with each series ]

After change

EAC mark


KC mark and KC certificate No. (Add) CE mark (Delete\*)

(\*): There is it on the product.

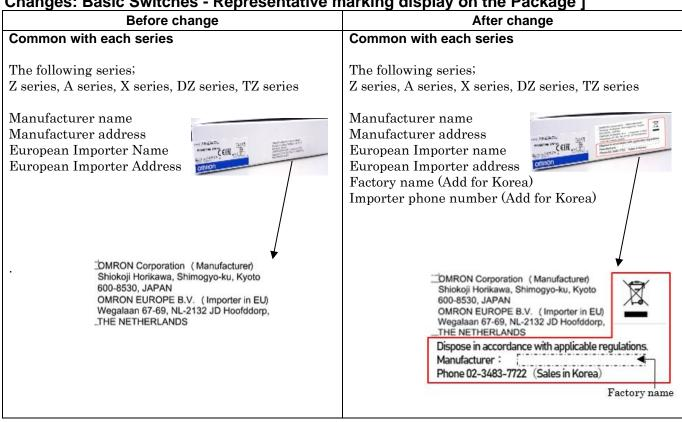


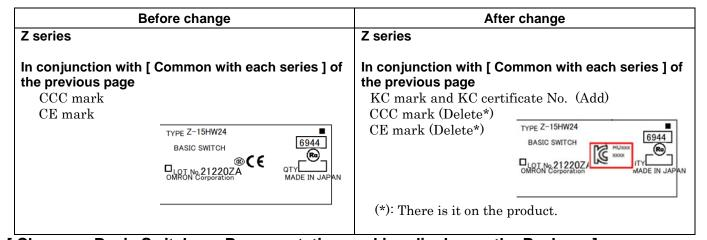
(Product display is no change.).

[ Changes: Basic Switches - Representative marking display on the Product ]

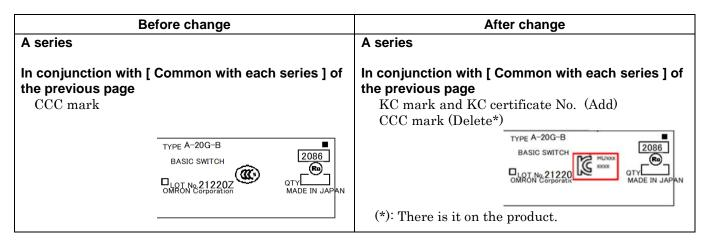


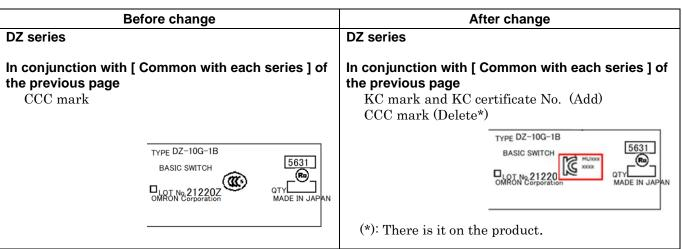
[ Changes: Basic Switches - Representative marking display on the Package ]

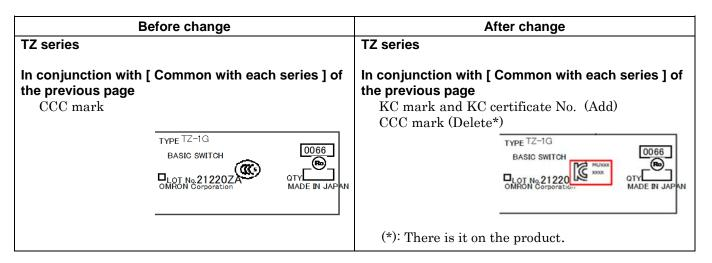


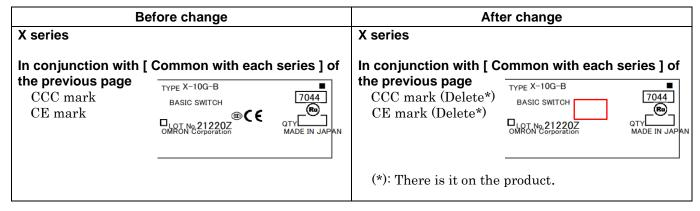


[ Changes: Basic Switches - Representative marking display on the Package ]









#### [ Details of applicable model ]

The followings are concerned models (series name) in details for design changes. The mark listed with  $\checkmark$  will be added.

## **Limit Switches**

Models	Add KC mark and KC certification No.	Add factory name and Importer phone number	Notes including other change except for KC
WL/ WL-N series	<b>✓</b>	✓	
HL-5000 series	<b>✓</b>	✓	
D4A-N series	<b>~</b>	<b>✓</b>	
D4B-N series	V	<b>✓</b>	
D4N/ D4N-R series	V	<b>✓</b>	
D4F series	V	<b>✓</b>	
ZE/ ZV/ ZV2 series	V	<b>V</b>	
VB series	V	<b>✓</b>	
D4CC series	V	<b>✓</b>	
D4C series	V	<b>✓</b>	
ZC-55 series	V	<b>✓</b>	
D4MC series	V	<b>✓</b>	
D4E-N series	V	<b>V</b>	Indicate KC on package only.
SHL series	V	<b>✓</b>	Delete CE marking on package (*1)
SH series		<b>✓</b>	
NL series		<b>V</b>	
TP70 series		<b>✓</b>	
VE series		<b>✓</b>	
D5A series		<b>✓</b>	
D5B series		<b>V</b>	
D5C series		<b>✓</b>	
D5F series		<b>✓</b>	
XE/XV/XV2 series		<b>✓</b>	

<sup>\*1:</sup> Delete CE marking on package in order to add KC mark because CE on package is not compulsory.

**Pushbuttons/Indicator Lamps/Buzzers** 

Models	Add KC mark and KC certification No.	Add factory name and Importer phone number	Notes including other change except for KC
A22N/ A30N series Switch Unit	<b>✓</b>	<b>✓</b>	
A22N/ A30N series Lighting Unit		<b>✓</b>	
A22 series Switch Unit	<b>✓</b>	<b>✓</b>	
A22 series Lighting Unit		<b>✓</b>	
M22N series Screw terminal type		<b>✓</b>	
M22N series Push-in terminal type		V	
A3K series	<b>'</b>	<b>✓</b>	
M2K series		<b>✓</b>	
A3P series	<b>✓</b>	<b>✓</b>	
A3P socket		<b>✓</b>	
A3S/ M2S series		<b>✓</b>	

A3S socket		<b>✓</b>	
M2P series		<b>✓</b>	
M2BJ series		<b>V</b>	
A16 series	~	~	Indicate KC on package only.
A165E series	~	~	Delete CE marking on package (*1)
M16 series		<b>✓</b>	
LED lamp(SLL,A16 series)		<b>V</b>	
1VAP2 series	<b>V</b>	<b>V</b>	
1ZAP2 series		<b>V</b>	
A3U/M3U series		<b>V</b>	
A2A series		<b>V</b>	
VAT series		<b>V</b>	
VAP series		<b>V</b>	
VAQ series		<b>V</b>	
XAP series		<b>V</b>	
ZAP series		<b>V</b>	
ZAQ series		<b>✓</b>	

<sup>\*1:</sup> Delete CE marking on package in order to add KC mark because CE on package is not compulsory.

## **Basic Switches**

Models	Add KC mark and KC certification No.	Add factory name and Importer phone number	Notes including other change except for KC
Z series	V	~	Indicate KC on package only. Delete CCC and CE marking on package (*1)
A series	~	~	Indicate KC on package only. Delete CCC on package (*1)
DZ series	~	~	
TZ series	~	~	
X series		~	Delete CCC and CE marking on package (*1)

<sup>\*1:</sup> Delete CCC and CE marking on package in order to add KC mark because CE on package is not compulsory.

Specifications in this product news are as of the issue date and are subject to change without notice.

Only main changes in specifications are described in this document. Please be sure to read the relevant catalogs, datasheets, product specifications, instructions, and manuals for precautions and necessary information when using products.